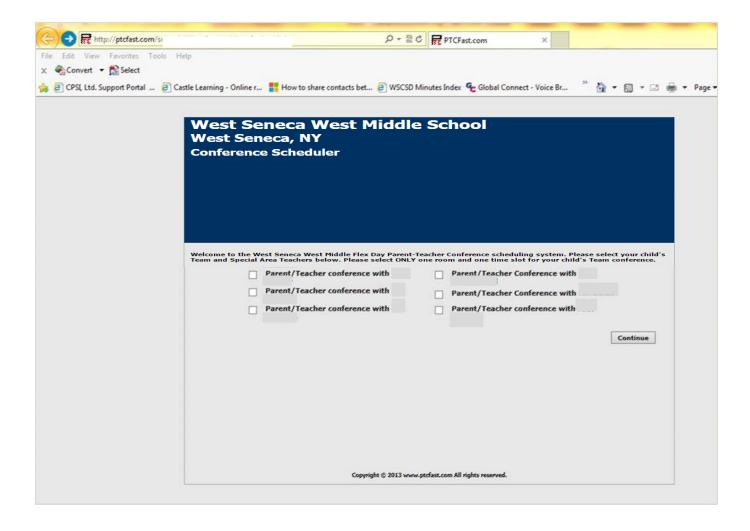
# Quick Directions for West Middle's Online Parent/Teacher Conference Scheduling

(www.ptcfast.com)

## Step 1

This is the Welcome Screen you will see when you go to West Middle's custom site on ptcfast.com:

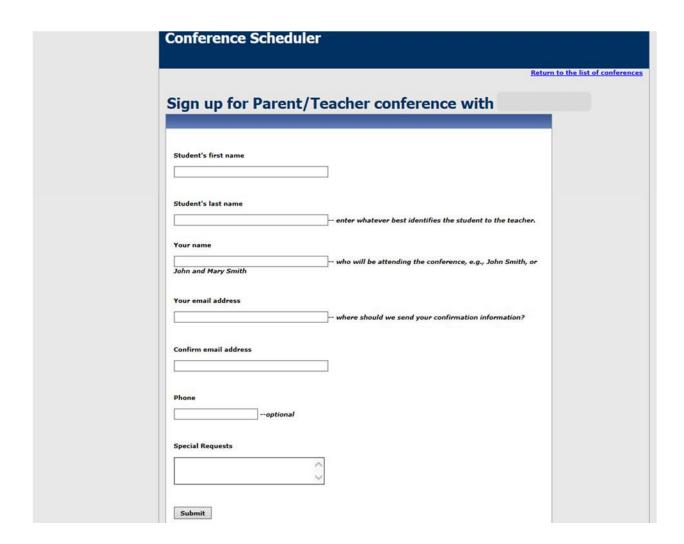
Place a check mark in the box for your child's teacher(s) and hit Continue.



# Step 2

### The next screen should look like this.

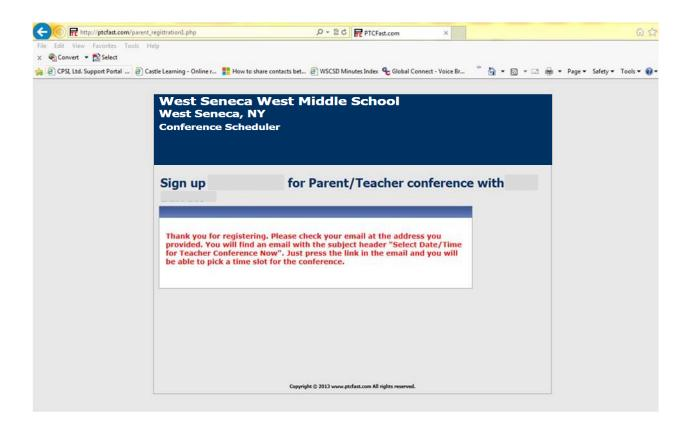
This is where you would fill in all the pertinent information for the conference. When finished, click Submit.



# Step 3

## After successful submittal of your information, you should see a screen similar to this.

(A confirmation email will be sent to the email address you specified)

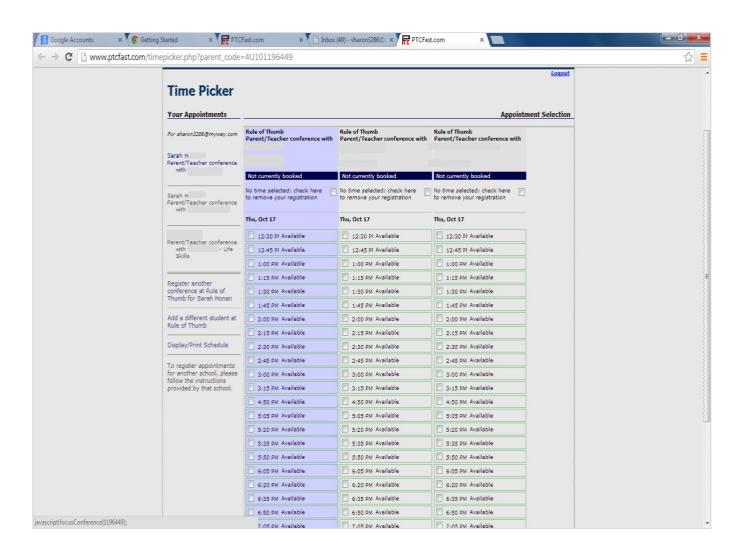


Step 4
After checking your email inbox, you should see an email from ptcfast that looks similar to this:
(If you don't see the email, check your spam or junk email folder)
Dear Parent,
Thank you for registering for your parent-teacher conferences. Please click on the link below to complete the process and pick your specific dates and time.
Click here to select conference time
If for any reason you have a problem with this link, you may login at <a href="http://www.ptcfast.com/parentlogin.php">http://www.ptcfast.com/parentlogin.php</a> and use this code:
Thank you.
Mr(s)

In this email, click on the link, "Click here to select conference time"

### Step 5

After clicking on the link in Step 4 above, you will see a screen similar to this. Please select 1 time slot for each team, class, or section and click Submit.



### Step 6

You will get an email to confirm the times you have selected.